LIGHTYEARS® REPUBLIC OF Fritz Hansen®

WELCOME


Welcome to the illuminating universe of Lightyears® – Republic of Fritz Hansen™. Working closely with internationally recognized designers and architects, Lightyears develops and manufactures high-quality, modern lighting that unites tradition and innovation, continuing Fritz Hansen's proud traditions of exquisite craftsmanship, quality, and timeless design.



AEON ROCKETTM

DESIGNED BY MORTEN VOSS

Aeon Rocket[™] is the first pendant in history to take full advantage of the luminous qualities of metal and polypropylene simultaneously in a single pendant design. The lamp strikes a fine balance between a simple metal upper shade and a gauzy lower shade. However, the impression of lightness is created by hours and hours of meticulous manual work. 8 light bands made of recyclable polypropylene are carefully woven together into 100 and 98 round wopenings respectively, allowing the light to stream through unhindered.







AQQ1TM DESIGNED BY ANNE QVIST

The AQ01™ desk light reveals a recognisable design expression while offering an innovative take on refined details and curved lines. With its curvy edges and matte finish, the AQ01™ shade is designed to attract the human hand and can be switched on and off or dimmed directly on its head. The diffuser is made using a thicker material to prevent glare and to give off 100 percent direct downward illumination in a symmetric rotational pattern. The delicate arms connecting the two joints hide the wire within and keep it in place with an internal spring, keeping the lamp's elegant exterior clear of excess visual elements.

As a desk light, the AQ01™ can be installed as a plug-in or placed in a table base, and looks equally alluring with the wall bracket as a reading light or as a bedside light.





AVIONTM DESIGNED BY ISKOS-BERLIN

A childhood fascination with Zeppelin airships gliding with steady grace across the sky, inspired Iskos-Berlin to create Avion™. Despite its substantial size, the large, oval pendant hovers playfully in the air, ready to change its direction to suit your desire. The pendant light is made of polyethylene and emits a soft, diffuse light that creates a cosy, natural atmosphere in the room. Avion™ can be arranged in a regular formation or as a dynamic pack. Similarly it can be suspended in a line to mark a passage through a building.





DESIGNED BY KIBISI

BULB FICTION TM

Bulb Fiction™ is close to the classic incandescent bulb, but the shape has been upscaled and designed as a whole unit, uniting socket and bulb into one iconic shape. The same applies to the cord, which has been given extra volume using a thick, white silicone cover. Bulb Fiction™ consists of a hand-blown acid-treated opal glass shade and an aluminium suspension with a soft, organic shape.



CALABASHTM DESIGNED BY KOMPLOT DESIGN

Calabash™ is authentic craftsmanship from the core to the surface.

The organic design idiom and the specially chromed and slightly changeable surface provide Calabash™ with a unique expression. Every pendant goes through a comprehensive 4-step lacquering process, which is exclusively carried out by hand. The three pendant sizes present the same easily recognisable shape, although without being identical.







CARAVAGGIOTM DESIGNED BY CECILIE MANZ

The Caravaggio™ range of high-gloss pendants was launched in 2005 and instantly singled out as a design icon. The distinctive red cord and the polished surface, clearly highlight one of the most striking pendant designs of the 2000s. The praised Cecilie Manz design elegantly combines a recognisable shape with a modern expression.





CARAVAGGIOTM MATT DESIGNED BY CECILIE MANZ

The completely matt finish adds a rare depth and tangibility to the well-known and elegant Caravaggio™ design, imbuing it with a warm, cosy feel. The delicate black, white and two grey tones are carefully balanced and interact elegantly with each other, if you choose to mix the pendants in your interior design solution. The discreet tones are timeless and suit more-or-less all settings.



CARAVAGGIO**OPAL

DESIGNED BY CECILIE MANZ

With Caravaggio™ Opal, Cecilie Manz has combined the characteristic design with a completely different lighting effect. The opal glass shade emits a soft, dimmed light, which is particularly suitable for rooms where a more evocative lighting is required. The lamp is suspended by the three well-known shackles, which here form a raw and masculine contrast to the feminine opal hand-blown glass.





CARAVAGGIO** FLOOR

DESIGNED BY CECILIE MANZ

The Caravaggio™ floor lamp impresses with its minimalistic design yet substantial and sculptural appearance. A hidden flexible tube allows the shade to be tilted, adjusting the light cone up to 40°. This function makes the lamp more flexible and functional as a light source. The charming little string close to the light functions as a switch.







CARAVAGGIO™ TABLE

DESIGNED BY CECILIE MANZ

The Caravaggio™ Table lamp possesses the iconic minimalistic design expression, similar to the floor lamp, but in a smaller and more versatile size, perfect for tables, windows, bars and such. A hidden flexible tube allows the shade to be tilted, adjusting the light cone up to 40°. This function makes the lamp more flexible and functional as a light source. The charming little string close to the light functions as a switch.

The Caravaggio™ Table lamp is also available as a plug-in version.





CARAVAGGIO™ READ

DESIGNED BY CECILIE MANZ

Based on the well-known Caravaggio™ shape, Cecilie Manz has created a reading lamp series that is precise, refined and, above all, functional. The iconic shade is installed on a flexible tube, allowing you to tilt the shade and direct the light. The floor, table and wall lamps can be rotated for different needs, which – together with the flextube – makes the lamp very functional. The floor and table lamps are fitted with a 3-step touch-control dimmer for adjustment of light intensity. On the wall lamp, the switch is positioned discreetly at the bottom of the wall bracket to ensure easy access.



CONCERT** DESIGNED BY JØRN UTZON

Concert™ gives a pleasant, non-glaring light without compromising the strength of illumination. The chosen shade configuration is visually characteristic of Jørn Utzon and reminds us of his greatest work — the Sydney Opera House.

Concert[™] is designed with four shades and a parabola of drawn steel, resting on a glass cone suspension. The suspension unit sends out a pleasant, even light between the shades. The bottom shade casts light downward to the parabola, which then diffuses it.








HL™ provides a diffuse light. The HL™ lamp is constructed from warm-galvanized steel, untreated copper and clear/opal acrylic. In time, the untreated copper shade takes on a characteristic dark look and eventually it becomes the classic verdigris colour.

Thus the outdoor lamp grows more beautiful year after year.







JUCYTM DESIGNED BY SALTO & SIGSGAARD

The Juicy™ pendant is logical, simple and functional. The various parts of the lamps: the wire, cone and shade come together seamlessly, which makes the pendant seem like an organic whole. Towards the bottom, Juicy™ is finished off with a honeycomb-filter, which effectively concentrates the light while preventing dazzle at the same time. The glossy surface is visually broken by a shiny ring, which marks where the lamp can be separated for change of light source.

KAISER idell™ 6631-T

DESIGNED BY CHRISTIAN DELL

The table lamp model 6631 "Luxus" appeared for the first time in 1936, when Gebr. Kaiser & Co. introduced it. This specific lamp soon became the undisputed top model of the KAISER idell™ series and - then, as well as today - the symbol of noble Germanic design, exquisite choice of materials and precise engineering. The KAISER idell™ 6631-T lamp can be adjusted by loosening the clamp at the base or turning the shade.













KAISER idell™ 6556-T

DESIGNED BY CHRISTIAN DELL

6556T is a slim, elegant and functional table lamp, a classic in the KAISER idell™ collection. The world-patented swivel joint and the characteristic dome embossed with "ORIGINAL KAISER-idell" is fitted with a small shade suitable for a window frame, shelf or coffee table. The KAISER idell™ 6556-T lamp can easily be tilted from a 15° to 18° angle - functional and beautiful at the same time.



KAISER idell™ 6556-F

DESIGNED BY CHRISTIAN DELL

The KAISER idell™ 6556-F floor lamp is the result of a long-standing tradition for creating original and timeless design. Its minimalistic design appears both timeless and relevant in time. Suitable for cosy corners, bedrooms, sofas or lounge chairs the lamp will enrich any home. KAISER idell™ 6556-F can easily be tilted from a 15° to 18° - functional and beautiful at the same time.






KAISER idell™ 6631-P

DESIGNED BY CHRISTIAN DELL

The KAISER idell™ 6631-P pendant simply combines two fundamental parts of the world patented design: the iconic swivel joint and the classic shade as seen on the original 6631-T table lamp. The minimalistic and compact design of the KAISER idell™ 6631-P allows you to use the lamp in several settings, be it above your kitchen or dining table, coffee table, in a meeting room or in any open space in need of light and bright design made to last for generations.







KAISER idell™ 6718-W

DESIGNED BY CHRISTIAN DELL

The KAISER idell[™] 6718-W, also known as the "scissor lamp", is a true example of dedicated craftsmanship that looks amazing at the same time. The unique construction of the wall lamp is made from the highest quality materials to ensure that your KAISER idell[™] will remain beautiful and durable. The wall mounted lamp has a swivelling shade and a flexible scissor arm with an adjustable length.





LULLABYTM DESIGNED BY MONICA FÖRSTER

The Lullaby™ is formed into a pentagonal, yet slightly organic-looking shape using five slender ash lamellae. The ash gives the diffuse paper shade stability, shape and character. In addition, the shade has outstanding luminous qualities, which enable the Lullaby™ to emit a soft, muted light.





MINGUSTM DESIGNED BY CECILIE MANZ

Mingus™ is organic even if it originates in four straight facets. The lamp's top is flat and fitted with an acrylic fixture that allows light to seep out. The Mingus™ pendant is available in six matt nuances. In addition to Pure White, there are five other tonescarefully selected by Cecilie Manz: Nearly Black, Very Grey, Pale Moss, Light Celadon and Dusty Limestone.

The tones change in different lights and take on the colour of their surroundings.



$\mathsf{NIGHT} \; \mathsf{OWL}^{\scriptscriptstyle\mathsf{TM}}$

DESIGNED BY NICHOLAI WIIG HANSEN

Nicholai Wiig Hansen's inspiration for designing the Night Owl™ table lamp was the desire to create a warm Nordic, cosy wash of light. The design is effortless, and conveys that this is an informal table lamp. It consists of a conical base and oval shade, merging together to form a single unit of balanced proportions. Its organic design gives the lamp a friendly and almost human appearance – it's a lamp with a personality! Night Owl™ is suitable for standing on e.g. a sideboard, shelf, bedside table or in a window.







ORIENT** DESIGN BY JO HAMMERBORG

Orient™ was designed by Jo Hammerborg in 1963 and relaunched by Lightyears in 2013, in one of the original five different surfaces. In close collaboration with the Hammerborg family, the Orient™ pendant is a flawless light design with excellent luminous efficacy and made from the finest quality materials. The organic design expression beautifully connects the deep, vibrant copper glow and the rosewood top. The lamp has 21/24 narrow, vertical slots at the top of the genuine copper shade, allowing light to filter through. The pendant ensures a soft, pleasant light without any glare.



ORIENT** DESIGNED BY JO HAMMERBORG

The Orient™ Black is inspired by the original black design from 1963. The modern interpretation is made in a matt black laquired aluminium version. The matt surface makes the timeless design appear simpler and purer. The black Orient™ shade appears more discreet, while giving a dark gain of the rosewood more prominent role. The large pendant creates new opportunities for interior decoration.







PALLASTM DESIGNED BY FORMFJORD

Pallas[™] is a contemporary large room pendant with a unique character inspired by historic chandeliers. The vertical laser-cut slits in the shade create openings for the light and create a sophisticated interplay of light and shadow. With its substantial size, Pallas[™] is made to illuminate grand architectural projects such as lobbies, airports, theatres or museums.



$PHARAOH^{TM}$

DESIGNED BY HULGER

Pharaoh[™] is a unique pendant light created to enhance the expression of the Plumen light source. When the lamp is switched off, the shade appears to be mirror-like and reflective. And yet, the moment the lamp is switched on, the shade takes on a metallic transparency, thereby making the light source visible. The transformation between illuminated and non-illuminated is truly remarkable. Pharaoh[™] comes with a Plumen 001 light source.









RADONTM designed by hans sandgren jacobsen

The fundamental geometric forms – the circle and the triangle – are key elements in the design of the Radon™ series. The light from Radon™ is direct and adjustable. The shade is multi-directional and furnished with an asymmetrical reflector, ensuring that light spreads out precisely to the surface where it is needed. The switch is placed at the top of the lamp, while the cord leads discreetly out of the back leg to help preserve the lamp's clean lines.





SUSPENCETM DESIGNED BY GAMFRATESI

GamFratesi's inspiration for the Suspence™ lamp series is translating a movement into a physical shape. The shape of the lamp has been created by pulling – an elementary movement involving physical force. This tensile force is visible at the top of the lamp, where you see the little tip. Suspence™ is organic with a natural soft curve. The original Suspence™ is available in three monochrome looks, merging shade and cord to be perceived as an uninterrupted whole. A lens at the bottom of the lamp concentrates the light, prevents glare and creates an elegant optical illusion of infinite depth – which is why we named it the "infinity diffuser".



SUSPENCETM DESIGNED BY GAMFRATESI

Suspence™ Copper adds a warm and exclusive expression to the already highly acknowledged line of colours in white, light grey and black. This design is not only meant to light up a dark corner, dining table, or kitchen, but is also designed to enrich your entire room with its elegant presence. Because beauty comes in many colours!



SUSPENCETM NOMAD

DESIGNED BY GAMFRATESI

Suspence™ Nomad is GamFratesi challenging conventional thinking in the typical use of a lamp. The Nomad is designed to be moved around in the home e.g. on the floor, staircase or terrace. It appeals to be moved from place to place, without a permanent residence, just like a nomad. The lamp is easily carried by the silicone handle at the top. Suspence™ Nomad is made of polyethylene, which is a tough material, that gives off a soft, diffuse light – creating a cosy atmosphere.











VOLUMETM designed by gamfratesi

Inspired by the controls on an original stereo amplifier from the 1980s, GamFratesi has created Volume™. Allow yourself to be fascinated by a seemingly forgotten gesture, where, via a mechanical rotation of the control, one gains an intuitive understanding of the function – to increase or decrease the volume. The lampshade invites you to change the intensity of the light by a simple rotation of the shade. The lamp emits a pleasant light 360° around the lamp and out through the opening at the top.





REFERENCES



















FACTS

AEON ROCKET™

COLOUR/SURFACE Aeon-Grey Matt grey, grey cord Aeon-Black Matt black, black cord

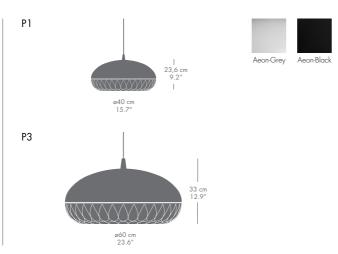
MATERIAL Shade: Steel/Aluminium Diffuser: Polycarbonate (PC)

CORD LENGTH 3 m/6 m

LIGHT SOURCE Р1 E27 max 77W Р3 E27 max 150W

ENERGY LABEL A++, A+, A, B, C, D

ISOLATION CLASS || IP RATING IP20 CERTIFICATION CE



AQ01™

COLOUR/SURFACE White, Black, Blue

MATERIAL Shade/Base: Aluminium

> Diffuser: Polycarbonate (PC)

CORD LENGTH 2 m

LIGHT SOURCE LED (Build in)

ENERGY LABEL ISOLATION CLASS || IP RATING IP20 CERTIFICATION CE

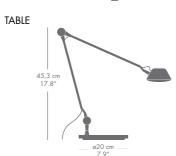
LUMINOUS FLUX 483LM CONNECTED LOAD 7.7W LUMINAIRE EFFICACY 62LM/W COLOUR RENDITION INDEX >90 L70 B50 57.000H LUMEN MAINTENANCE

LED FAILURE RATE 10% ≤30.000H DIMMABLE YES (STEPLESS)

POTENTIOMETER FOR

BRIGHTNESS CONTROL 10 - 100% ILLUMINANCE 730LX (50CM) COLOUR TEMPERATURE 3000K









COLOUR/SURFACE Opal, white cord with wires

MATERIAL Polyethyline (PE)

CORD LENGTH

 $AVION^{\text{TM}}$

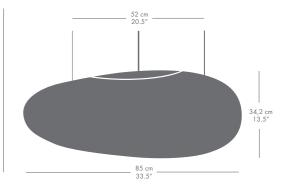
E27 E27 max 77W LIGHT SOURCE

DALI/2x42W GX24Q-4 max 2x42W

ENERGY LABEL A++, A+, A, B, C, D

DALI/2x42W A

ISOLATION CLASS | IP RATING IP20 CERTIFICATION CE



BULB FICTION™

MATERIAL

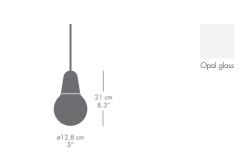
COLOUR/SURFACE Acid-treated glass, white

Shade: Opal glass Suspension: Aluminium

CORD LENGTH 3 m/6 m LIGHT SOURCE E27 max 42W

ENERGY LABEL A++, A+, A, B, C, D ISOLATION CLASS ||

IP RATING IP20 CERTIFICATION CE



CALABASH™

COLOUR/SURFACE

Silver chrome lacquer, black cord Black chrome lacquer, black cord Gold chrome lacquer, black cord

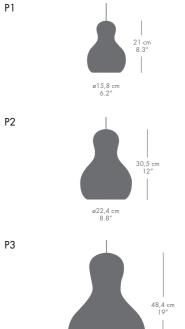
MATERIAL Shade: Aluminium CORD LENGTH 3 m/6 m

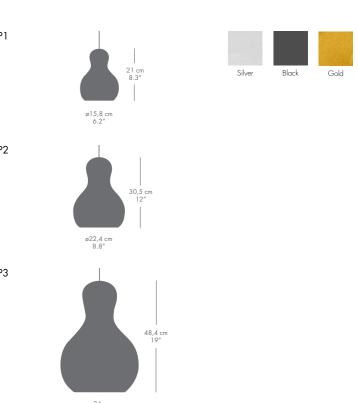
LIGHT SOURCE Р1 E27 max 30W

E27 max 46W E27 max 100W Р3

ENERGY LABEL A++, A+, A, B, C, D

ISOLATION CLASS || IP RATING IP20 CERTIFICATION CE





CARAVAGGIO™

SERIES High gloss, Matt, Opal COLOUR/SURFACE High gloss white, grey cord White Black High gloss black, red cord BlackBlack High gloss black, black cord Matt White Matt white lacquer, white cord Matt Grey25 Matt light grey lacquer, grey cord Matt Grey45 Matt dark grey lacquer, grey cord Matt Black Matt black lacquer, grey cord Opal Opal glass, grey cord MATERIAL PO - P2 Shade: Steel Shade: Aluminium Suspension: Steel/Aluminium

ACCESSORIES P3 - P4 Diffuser: Polycarbonate (PC)

CORD LENGTH PO 3 m P1 - P3 3 m/6 m

6 m with wire P4

LIGHT SOURCE PO G9 max 33W

E27 max 46W E27 max 100W E27 max 100W Р3 E27 max 150W P4 DALI GX24Q-4 max 2x42W

CE

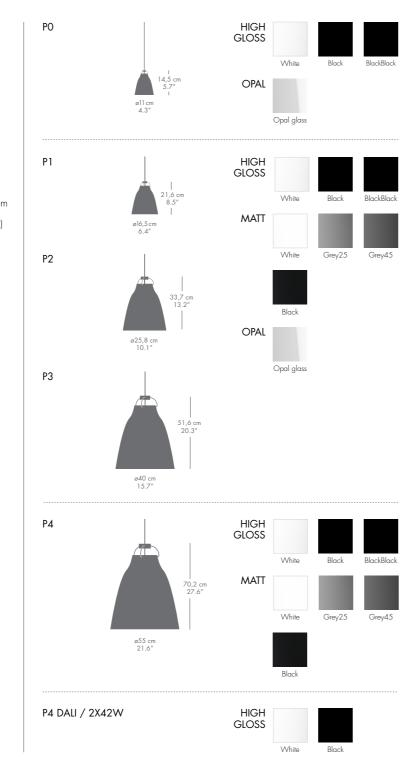
P4 2x42 GX24Q-4 max 2x42W

A++, A+, A, B, C, D

ENERGY LABEL

CERTIFICATION

ISOLATION CLASS PO - P3 CLASS II CLASS I IP RATING IP20



CARAVAGGIO™ TABLE / FLOOR

SERIES High gloss, Matt

COLOUR/SURFACE

High gloss white, grey cord White Black High gloss black, red cord Grey25 Matt light grey lacquer, grey cord

MATERIAL Shade: Aluminium Base: Steel

Table/Table plug-in 2,50 m CORD LENGTH Floor 2,50 m

Table/Table plug-in E27 max 40W LIGHT SOURCE

E27 max 150W Floor

ENERGY LABEL A++, A+, A, B, C, D

ISOLATION CLASS II IP RATING IP20 CERTIFICATION CE







CARAVAGGIO™ READ

COLOUR/SURFACE

White Matt white lacquer, white cord Matt light grey lacquer, grey cord Grey25 Black Matt black lacquer, black cord Matt white lacquer/opal, white cord Opal

MATERIAL White, Grey25, Black:

Shade: Steel

Base: Die-cast zink alloy

Opal:

Shade: Opal glass Base: Die-cast zink alloy

1,50 m CORD LENGTH Wall Table/Floor 2,50 m

LIGHT SOURCE* E27 max 46W

*Table/Floor must be dimmable

A++, A+, A, B, C, D **ENERGY LABEL**

ISOLATION CLASS | IP RATING IP20 CERTIFICATION CE







CONCERT™

COLOUR/SURFACE Matt white lacquer, white cord with wire

MATERIAL Shade: Steel

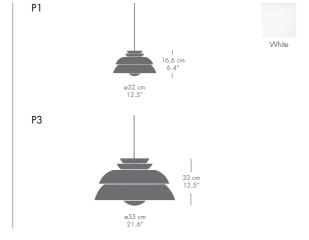
Suspension: Acid frosted glass

CORD LENGTH 3 m Р3 6 m

Р1 E27 max 75W LIGHT SOURCE Р3 E27 max 150W

A++, A+, A, B, C, D ENERGY LABEL

ISOLATION CLASS || IP RATING IP20 CERTIFICATION CE



$HL^{\scriptscriptstyle\mathsf{TM}}$

SERIES Outdoor

COLOUR/SURFACE Copper, Acrylic, Galvanized steel

MATERIAL Upper shade: Untreated copper

Lower shade:

LIGHT SOURCE HL410

HL590

ENERGY LABEL

ISOLATION CLASS CLASS I, VANDAL CLASS II

IP RATING IP44 CERTIFICATION CE

Clear/Opal acrylic Wall arm: Galvanized steel E27 max 100W E27 max 200W HL410 POST HL590 POST A++, A+, A, B, C, D

HL410 WALL

JUICY™

COLOUR/SURFACE

White high gloss lacquer, white cord Black high gloss lacquer, black cord White Black

MATERIAL Shade: Die-cast zink alloy Diffuser: Polycarbonate

CORD LENGTH 6 m

LIGHT SOURCE E27 max 30W

ENERGY LABEL A++, A+, A, B, C, D

ISOLATION CLASS || IP RATING IP20 CERTIFICATION CE





KAISER idell™

COLOUR/SURFACE

White High gloss white lacquer, black cord High gloss black lacquer, black cord Black Dark Green High gloss green lacquer, black cord Ruby Red High gloss red lacquer, black cord Matt Black Matt black lacquer, black cord

MATERIAL Steel/Chrome-plated brass

CORD LENGTH 6631-P 3 m 6631-T 2 m

6556-T 2 m 6556-F 2 m 6580-F 2 m 6718-W 2 m

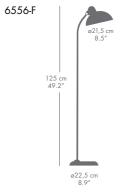
LIGHT SOURCE E27 max 60W

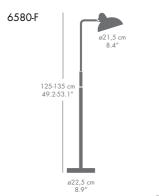
ENERGY LABEL A++, A+, A, B, C, D

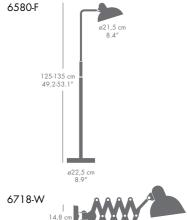
ISOLATION CLASS | CLASS || IP RATING IP20 CERTIFICATION CE











LULLABY™

COLOUR/SURFACE Opal paper, white cord Ρ1 MATERIAL Shade: Paper/Ash wood Suspension:Steel CORD LENGTH 3 m/6 m LIGHT SOURCE E27 max 46W P2 P2-P3 E27 max 100W **ENERGY LABEL** A++, A+, A, B, C, D ISOLATION CLASS | IP RATING IP20 CERTIFICATION CE, FSC Р3

MINGUS™

COLOUR/SURFACE

Dusty Limestone Limestone semi-matt lacquer Light Celadon Light green semi-matt lacquer Pale Moss Dusty moss green semi-matt lacquer Very Grey Neutral grey semi-matt lacquer Nearly Black Blue black semi-matt lacquer White White semi-matt lacquer

MATERIAL Aluminium/Acrylic

CORD LENGHT 3 m

LIGHT SOURCE E27 max 46W

E27 max 70W

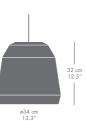
ENERGY LABEL A++, A+, A, B, C, D ISOLATION CLASS ||

IP RATING IP20 CERTIFICATION CE

Р1

P2







NIGHT OWL™

COLOUR/SURFACE

Midnight Blue Dark blue, black cord Smokey White Off white, black cord

MATERIAL Shade: Aluminium Base: Aluminium/Ash

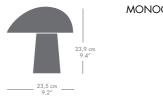
Diffuser: Polycarbonate (PC)

CORD LENGTH 2 m

LIGHT SOURCE E27 max 15W

ENERGY LABEL A++, A+, A, B, C, D

ISOLATION CLASS | CLASS || IP RATING IP20 CERTIFICATION CE





$\mathsf{ORIENT}^{\scriptscriptstyle\mathsf{TM}}$

COLOUR/SURFACE Copper, Black

MATERIAL Copper: Copper/Rosewood Black: Aluminium/Rosewood

P1-P2 CORD LENGTH 3 m/6 m

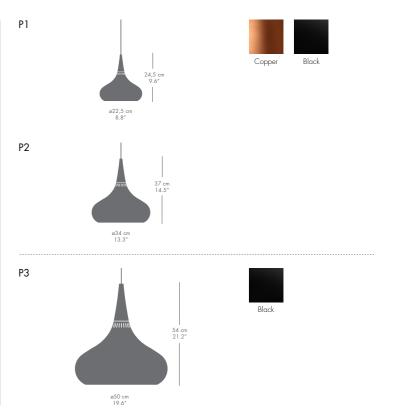
Р3 6 m

LIGHT SOURCE E27 max 60W

E27 max 75W P2 Р3 E27 max 100W

ENERGY LABEL A++, A+, A, B, C, D

ISOLATION CLASS II IP RATING IP20 CERTIFICATION CE



PALLAS™

COLOUR/SURFACE White high gloss lacquer, white cord Black high gloss lacquer, black cord

MATERIAL Shade:

Diffuser: Acid-treated opal glass

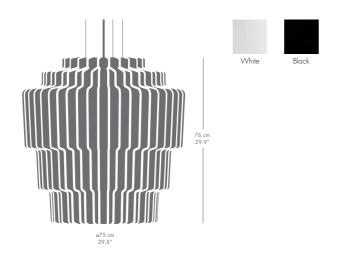
Suspension: Metal wire

CORD LENGTH 6 m

E27 max 200W LIGHT SOURCE

ENERGY LABEL A++, A+, A, B, C, D

ISOLATION CLASS | CLASS || IP RATING IP20 CE CERTIFICATION



PHARAOH™

COLOUR/SURFACE Mirror surface, black cord

MATERIAL Injection moulded ABS-plastic/Aluminium

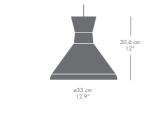
CORD LENGTH

LIGHT SOURCE* E27 max 46W

*PLUMEN 001 included with lamp

ENERGY LABEL A++, A+, A, B, C, D

ISOLATION CLASS | CLASS || IP RATING IP20 CERTIFICATION CE





$RADON^{\mathsf{TM}}$

COLOUR/SURFACE Alba Matt white lacquer

Matt black lacquer Nigra Solis Matt yellow lacquer

Shade: MATERIAL Sandblasted aluminium

Turned brass/steel bars Base:

CORD LENGTH Wall 3,30 m

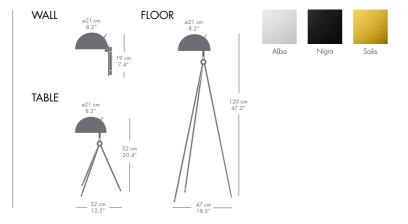
2,50 m Table

2,50 m Floor

E14 max 25W LIGHT SOURCE

ENERGY LABEL A++, A+, A, B, C, D

ISOLATION CLASS CLASS II IP RATING IP20 CERTIFICATION CE



SUSPENCE™

COLOUR/SURFACE White matt lacquer, white cord

Light grey matt lacquer, grey cord Black matt lacquer, black cord

Polished copper, black cord

Shade: Aluminium MATERIAL Polished copper

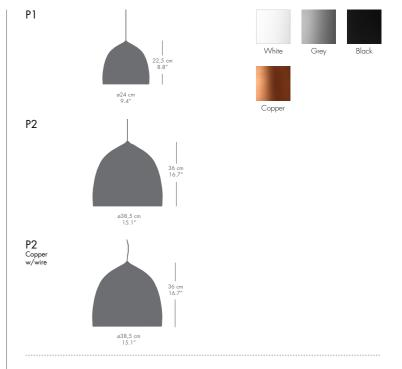
Diffuser: Polycarbonate (PC)

3 m/6 m CORD LENGTH

LIGHT SOURCE P1: E27 max 53W E27 max 100W

A++, A+, A, B, C, D **ENERGY LABEL**

ISOLATION CLASS CLASS II IP RATING IP20 CERTIFICATION CE



SUSPENCE™ NOMAD

COLOUR/SURFACE Opal (PE), red cord

Opal (PE), grey cord

MATERIAL Polyethylene (PE)

CORD LENGTH

LIGHT SOURCE E27 max 46W

ENERGY LABEL A++, A+, A, B, C, D

ISOLATION CLASS || IP RATING IP20 CERTIFICATION CE

FLOOR



$VOLUME^{\text{m}}$

COLOUR/SURFACE

Fade-to-Grey Light grey lacquer, white cord Petroleum lacquer, white cord Evergreen Blue black lacquer, black cord Black Bird

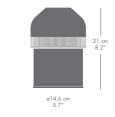
MATERIAL Shade: Die-cast aluminium

Diffuser: Acrylic

CORD LENGTH 1,5 m

LED (Build in) LIGHT SOURCE

ENERGY LABEL ISOLATION CLASS | IP RATING IP20 CERTIFICATION CE





OVERVIEW COLLECTION/SIZES

	PENDANT	PO	P1	P2	Р3	P4	WALL	TABLE	FLOOR
Aeon Rocket™			ø40 x 23,6 cm		ø60 x 33,2 cm				
AQ01™							h 48,3 cm	h 45,3 cm*	
Avion TM	ø34,2 x 85 cm								
Bulb Fiction™	ø12,8 x 21 cm								
Calabash™			ø15,8 x 21 cm	ø22,4 x 30,5 cm	ø34 x 48,4 cm				
Caravaggio™		ø11 x 14,5 cm	ø16,5 x 21,6 cm	ø25,8 x 33,7 cm	ø40 x 51,6 cm	ø55 x 70,2 cm		h 51,7 cm*	h 151,5 cm
Caravaggio Matt™			ø16,5 x 21,6 cm	ø25,8 x 33,7 cm	ø40 x 51,6 cm	ø55 x 70,2 cm		h 51,7 cm*	
Caravaggio Opal™			ø16,5 x 21,6 cm	ø25,8 x 33,7 cm	ø40 x 51,6 cm	ø55 x 70,2 cm			
Caravaggio Read™							h 20,6 cm	h 50 cm	h 110 cm
Concert™			ø32 x 16,6 cm		ø55 x 32 cm				
HL™ 410 OUTDOOR**							ø41 x 39 cm		
Juicy™	ø43,5 x 44 cm								
KAISER idell™ 6556								h 47 cm	h 125 cm
KAISER idell™ 6580									h 125-135 cm
KAISER idell™ 6631	ø28,5 x 13,5 cm							h 42,5 cm	
KAISER idell™ 6718							d 47-89 cm		
Lullaby™			ø24 x 22,6 cm	ø43 x 39,6 cm	ø58,8 x 56 cm				
Mingus™			ø22 x 21,3 cm	ø34 x 32 cm					
Night Owl™								h 23,9 cm	
Orient Copper™			ø22,5 x 24,5 cm	ø34 x 37 cm					
Orient Black™			ø22,5 x 24,5 cm	ø34 x 37 cm	ø50 x 54 cm				
Pallas™	ø75 x 76 cm								
Pharaoh™	ø33 x 30,6 cm								
Radon™							ø21 cm	h 52 cm	h 120 cm
Suspence™			ø24 x 22,5 cm	ø38,5 x 36 cm					ø38,5 x 42,6 cm
Volume™								h 21 cm	
*) Also available in Plug-In									

Some models are only available in EU

98

PLEASE GO TO FRITZHANSEN.COM FOR FURTHER INFORMATION

